Attachment 2 2024 TRCA Final Budget Overview - Slide Deck

2024 TRCA Final Budget Overview

Executive Committee Meeting



2024 Municipal Levy

Municipality	2023 Municipally Approved Levy (000s of \$)
Adjala-Tosorontio	\$1,112
Durham	\$1,935,171
Mono	\$1,954
Peel	\$20,697,800
Toronto	\$33,537,153
York	\$9,481,356
Total	\$65,654,546

2024 Operating Revenues

Authority Generated = \$31.3M

Operating Levy = \$18.6M

Fee for Service & Funding & Grants = \$4.1M

Federal/Provincial = \$3.4M

Total = \$57.3M

2024 Capital Revenues

Capital Levy = \$85.1M

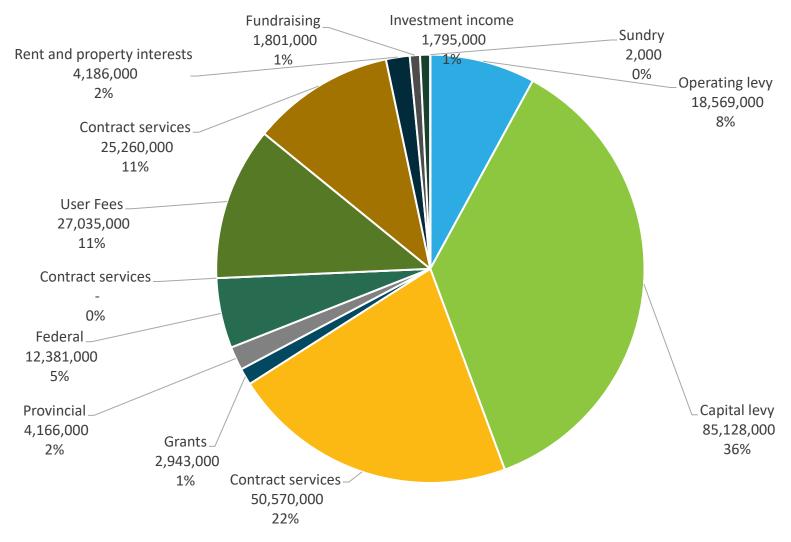
Fee for Service & Funding and Grants = \$75.1M

Authority Generated = \$3.2M

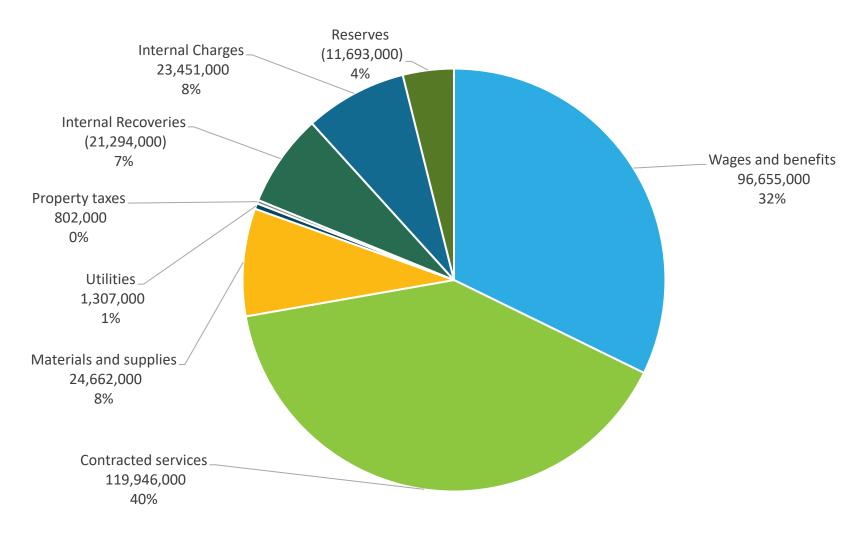
Federal/Provincial = \$13.1M

Total = \$176.5M

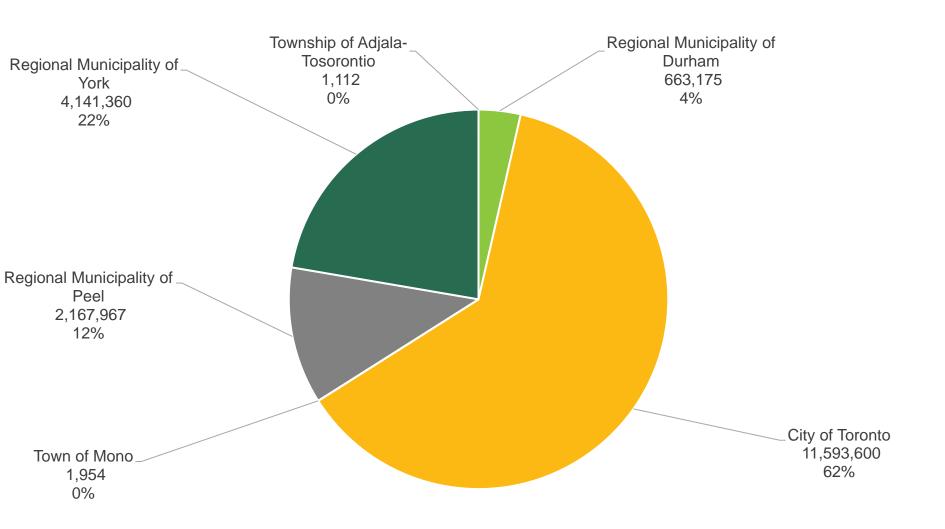
2024 Revenue by Type \$233.8M



2024 Expenditures by Type \$233.8M



2024 Municipal Operating Levy (\$18.5 M)



Organization by Service Area



















Watershed Studies and Strategies

Water Risk Management

Regional Biodiversity

Greenspace Securement and Management

Tourism and Recreation

Planning and Development Review

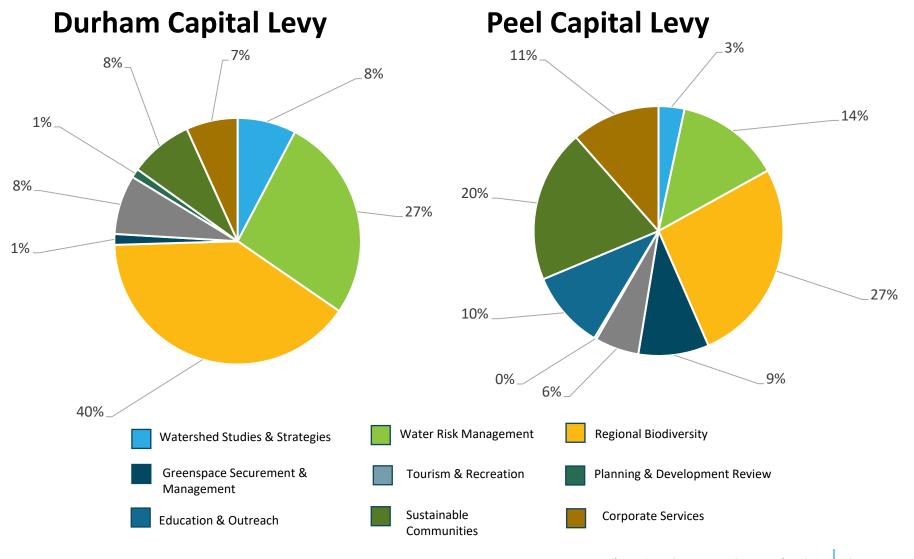
Education and Outreach

Sustainable Communities

Corporate Services

- We organize our business streams according to Service Areas
- This ensures TRCA's financial planning remains comparable and consistent over time

2024 Municipal Capital Levy by Region



2024 Municipal Capital Levy by Region

Toronto Capital Levy

9% 1% 1% 10% 0% 64%

Watershed Studies & Strategies

Greenspace Securement &

Education & Outreach

Management

York Capital Levy

